



Introducing the NEW

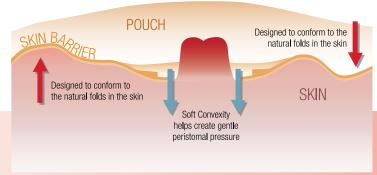
Moderma Flex Soft Convex Range

Designed to stay secure, no matter what shape the body takes

When it comes to finding the right solution for patients, fit comes first. Comfort and ease-of-use are also essential to help ensure positive outcomes - in the hospital and after patients leave your care. The Moderma Flex soft convex range has been expanded to deliver both convex support and flexibility to a wider group.

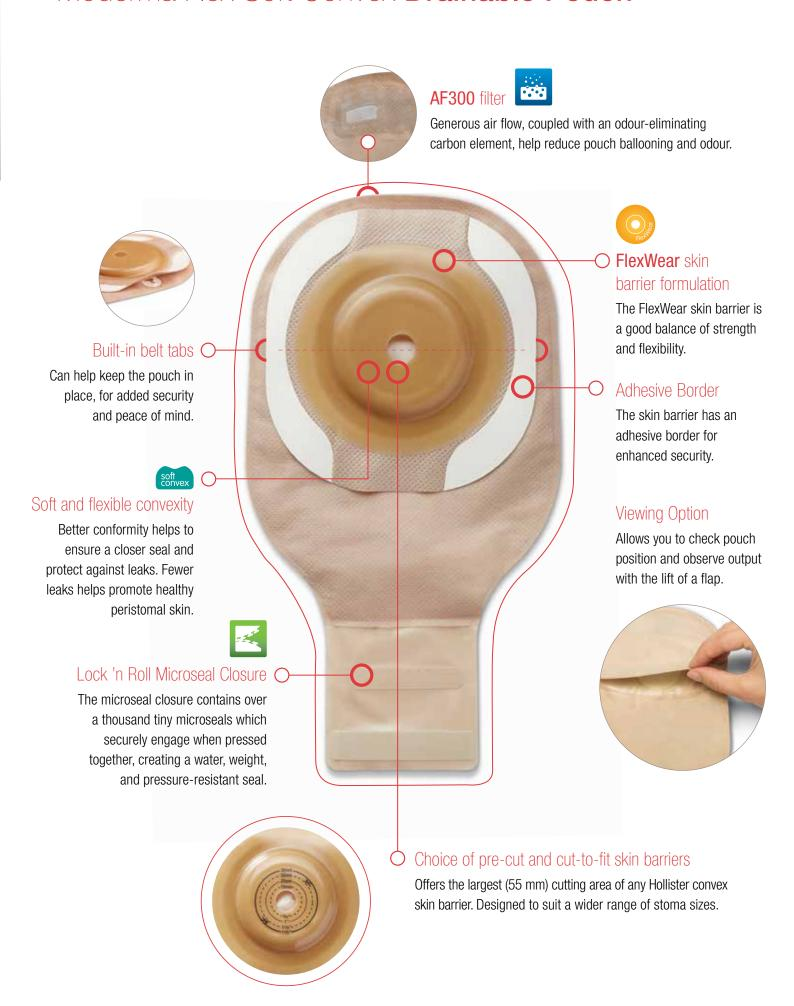
- The convex barrier helps create an optimal fit by providing gentle pressure around flushed or recessed stomas, while conforming to uneven body contours.
- Better conformity helps to ensure a closer seal and protect against leaks. Fewer leaks helps promote healthy peristomal skin.
- The viewing option allows you to check pouch position and observe output with the lift of a flap.
- The skin barrier has an adhesive border for enhanced security.
- Built-in belt tabs can help keep the pouch in place, for added security and peace of mind.
- Integrated soft convexity may minimise the need for additional accessories, and help simplify patient education and use.



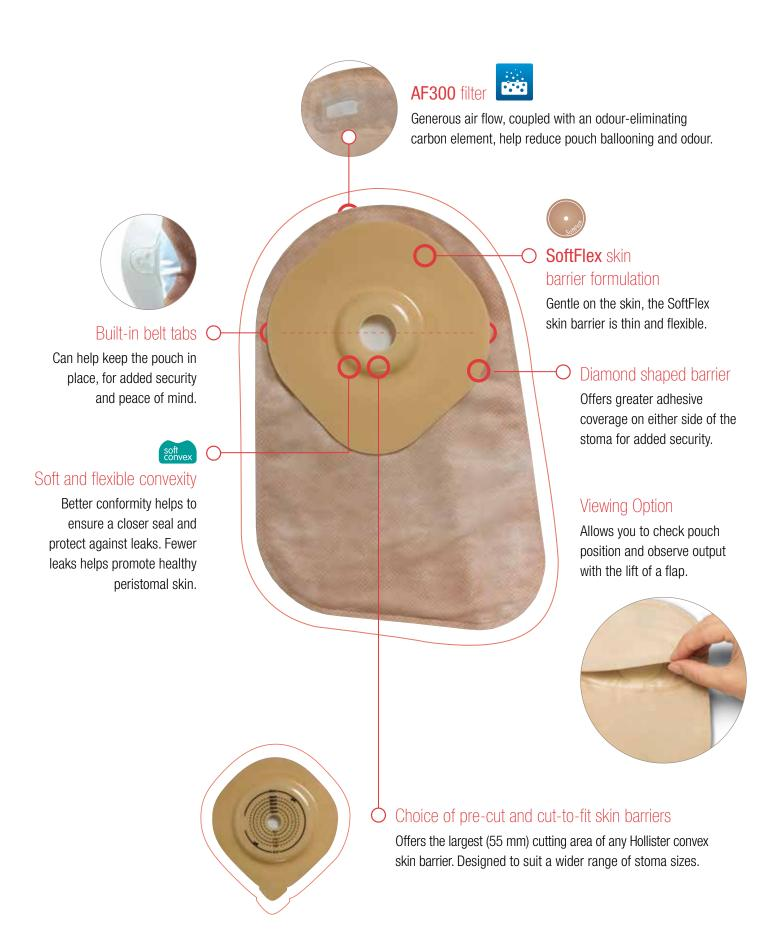


Moderma Flex soft convex helps create an optimal fit by providing gentle pressure around the stoma, while conforming to body contours.

Moderma Flex Soft Convex Drainable Pouch



The Moderma Flex Soft Convex Closed Pouch









Ordering Information

		Colour	Stoma Size	Pack Size	Order No
Moderma Flex Soft Conve	x Drainable Pouch with	FlexWear Skin Barrie	r and Adhesive Border		
	Midi Cut-to-Fit	Beige with Viewing Option	15-25mm	10	5681025
			15-38mm	10	5681038
			15-55mm	10	5681055
	Midi Pre-Cut	Beige with Viewing Option	20mm	10	5681120
			25mm	10	5681125
			30mm	10	5681130
			35mm	10	5681135
			40mm	10	5681140
	Maxi Cut-to-Fit	Transparent	15-25mm	10	5691025
			15-38mm	10	5691038
			15-55mm	10	5691055
	Maxi Pre-Cut	Transparent	20mm	10	5691120
			25mm	10	5691125
			30mm	10	5691130
			35mm	10	5691135
			40mm	10	5691140
Moderma Flex Soft Conve	x Closed Pouch with So	ftFlex Skin Barrier and	d Viewing Option		
	Midi Cut-to-Fit	Beige	15-25mm	30	2261025
			15-38mm	30	2261038
			15-55mm	30	2261055
	Midi Pre-Cut	Beige	20mm	30	2261120
			25mm	30	2261125
			30mm	30	2261130
			35mm	30	2261135
			40mm	30	2261140
0	Maxi Cut-to-Fit	Beige	15-25 mm	30	2281025
			15-38 mm	30	2281038
			15-55 mm	30	2281055
	Maxi Pre-Cut	Beige	20 mm	30	2281120
			25 mm	30	2281125
			30 mm	30	2281130
			35 mm	30	2281135
			40 mm	30	2281140

To request FREE samples, please contact Hollister on 0800 521 377 or email samples.uk@hollister.com for further information.

United Kingdom Hollister Limited Rectory Court, 42 Broad Street Wokingham, Berkshire RG40 1AB

www.hollister.co.uk

